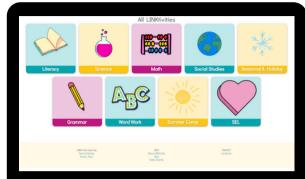
SUNKEN SHIPS





Thank you for considering this LINKtivity for your classroom, but before you make a decision - you should know that you can get access to this LINKtivity + PLUS our entire library for about the same price as a single LINKtivity!


The results are in: **Teachers LOVE LINKtivities**... and want more! So, we've made it SUPER easy and cost effective for you to access any and ALL of our LINKtivities inside our LINKtivity Learning membership option! Instead of purchasing just ONE LINKtivity - why not get access to ALL of them... for about the SAME PRICE!



INSIDE THE MEMBERSHIP YOU'LL HAVE <u>UNLIMITED</u> ACCESS TO:

- The entire growing LINKtivity® library inside the Membership (LINKtivities for all content areas)
- ALL future LINKtivities to be added to the membership (new releases each month!)
- Teacher guides to help you set up each LINKtivity® successfully in your classroom
- Student resources that go along with each LINKtivity (printable OR digital)
- Kid-friendly rubrics and answer keys for each LINKtivity®







KID-EXPLORATIONS!

w (3) E 5

Our Exploration LINKtivity® Series is great for exploring high-interest themes that kids LOVE! Use our Exploration LINKtivities for fast finishers, at-home learning extensions, highlighting individual student interests, activities for students to complete during school breaks, & more!


Inside the Sunken Ships LINKtivity, students will explore shipwrecks throughout history, and the buried treasures they took with them through images, videos, Google Earth explorations, ship jokes, and offline extension activities!




More Sample Slides






















MORE TO EXPLORE!



Our Exploration LINKtivities also include additional "unplugged" activities that are great for extending the learning at home, for Fun Friday, indoor recess, over school breaks, & MORE!

CLICK HERE for Make a boat out of directions! aluminum foil. Then, gradually add items, such as coins to your boat. How long does it take to sink it? Try out different boat designs to see which can hold the most

items!

your house, build

a model of the

Titanic.

Head to your local library and check out some books about shipwrecks through history.

CLICK HERE for some suggestions



oh no! You've been shipwrecked! Luckily you swam ashore to deserted island. write a story about what happens next!


Learn how to draw with stepby-step video directions. CLICK HERE to follow along.





Printable & Digital Student Recording Sheet

Printable Recording Sheet for LINKtivity





Digital Recording Sheet for LINKtivity in Google Slides

