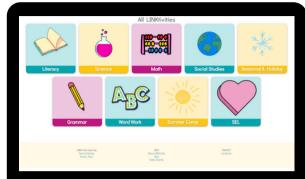
MALALA YOUSAFZAI





Thank you for considering this LINKtivity for your classroom, but before you make a decision - you should know that you can get access to this LINKtivity + PLUS our entire library for about the same price as a single LINKtivity!


The results are in: **Teachers LOVE LINKtivities**... and want more! So, we've made it SUPER easy and cost effective for you to access any and ALL of our LINKtivities inside our LINKtivity Learning membership option! Instead of purchasing just ONE LINKtivity - why not get access to ALL of them... for about the SAME PRICE!



INSIDE THE MEMBERSHIP YOU'LL HAVE <u>UNLIMITED</u> ACCESS TO:

- The entire growing LINKtivity® library inside the Membership (LINKtivities for all content areas)
- ALL future LINKtivities to be added to the membership (new releases each month!)
- Teacher guides to help you set up each LINKtivity® successfully in your classroom
- Student resources that go along with each LINKtivity (printable OR digital)
- Kid-friendly rubrics and answer keys for each LINKtivity®









Malala Yousafzai is a Pakistani activist for women's education and the youngest Nobel Prize winner. She gained international recognition after surviving an assassination attempt by the Taliban in 2012, when she was just 15 years old, for speaking out against their ban on girls' education in Pakistan's Swat Valley. Since then, she has become a global advocate for girls' education, women's rights, and human rights. In this Mini-Biography LINKtivity students will learn about Malala's early life, accomplishments and contributions, and how she continues her inspiring work for equal rights today.




More Sample Slides





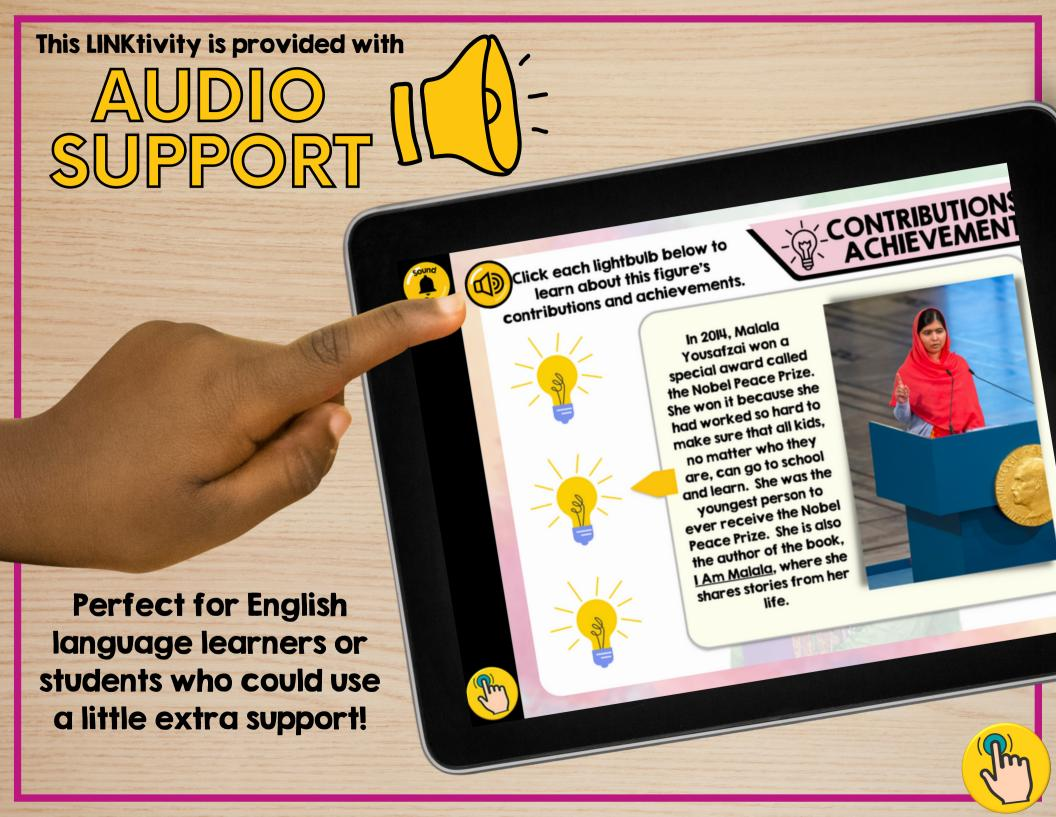












Student & Teacher Resources

Lesson Plan

LESSON

ESSENTIAL QUESTIONS:

What is a biography?

Who is (specific person) and what makes him/her unique?

Note: This lesson plan can be used with any mini-biography LINKtivity.

Standards Covered

CCRA.R.10

Materials Needed

Biography LINKtivity® KWL student sheet

Biography student sheet (optional)

Chart paper/markers OR SMARTboard/Whiteboard

Teacher Preparation

Preview the mini-biography(ies) that you have selected for your students. Plan for how you will share the LINKtivity with students (ex. assign link in Google Classroom, prepare QR codes, etc).

Prepare a KWL chart on chart paper or SMARTboard/whiteboard. Print the KWL and biography student sheets.

Lesson Introduction (5-10 min.)

- Introduce the essential questions.
- Introduce the person(s) your students will be exploring and provide each student with a KWL student sheet.
- ASK: What do you know about this person? What do you want to know about this person?
- Have students complete the first two columns of the chart. Note: If your whole class is exploring the same person, you can complete this chart together on a SMARTboard/whiteboard. If each student is completing a different person, have them complete a KWL for their specific person.

Lesson Activity (20 mins)

Have students complete a Biography LINKtivity, either one assigned to them or of their own selection. While navigating the LINKtivity, students have the option to complete the biography student sheet.


Optional Extension Activities

- Take virtual field trips to museums. historical sites, or places related to the person's life using a tool like Google
- Have students record a podcast episode about their person.
- Host a wax museum event where students dress up and take on the persona of their chosen individual to educate others.

Lesson Conclusion (2-5 min.)

Review essential questions and have students share their responses in light of what they have learned. Have students complete the final column of their KWL chart (what I learned).

Recording Sheet for LINKtivity



Also available in Google Slides!