

Thank you for considering this LINKtivity for your classroom, but before you make a decision - you should know that you can get access to this LINKtivity + PLUS our entire library for about the same price as a single LINKtivity!

The results are in: Teachers LOVE LINKtivities... and want more! So, we've made it SUPER easy and cost effective for you to access any and ALL of our LINKtivities inside our LINKtivity Learning membership option! Instead of purchasing just ONE LINKtivity - why not get access to ALL of them... for about the SAME PRICE!

# **INSIDE THE MEMBERSHIP YOU'LL HAVE UNLIMITED ACCESS TO:**

- The entire growing LINKtivity® library inside the Membership (LINKtivities for all content areas)
- ALL future LINKtivities to be added to the membership (new releases each month!)
- Teacher guides to help you set up each LINKtivity® successfully in your classroom
  - Student resources that go along with each LINKtivity (printable OR digital)

Kid-friendly rubrics and answer keys for each **LINKtivity**®










Inside the Word-Lock Detectives LINKtivity® for homophones, students will first learn the definition of a homophone. Then, they will learn though an animated video that introduces homophones and gives several examples. Next, students will practice identifying the correct meanings of homophones as they work to solve a secret riddle!



## - More Sample Slides



Perfect for English language learners or students who could use a little extra support!

This LINKtivity is provided with

SUPP

Before we get started we must make sure you have the proper training needed to help us solve this word-lock mission. You'll need to use your knowledge of homophones to help you solve the riddle. Click the video for your classified information on homophones.

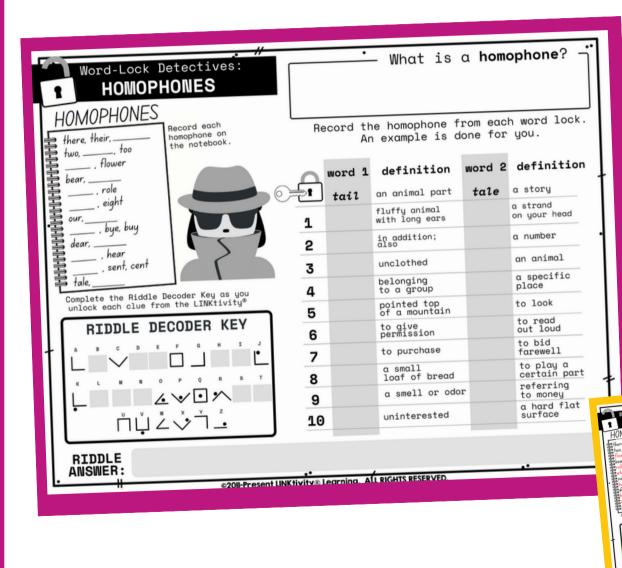
Mha

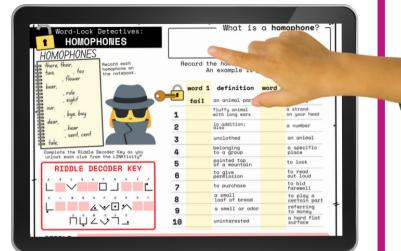
Jm

THE TRAIN

# **Printable & Digital Student Recording Sheet**

### Printable Recording Sheet for LINKtivity





### Digital Recording Sheet for LINKtivity in Google Slides

