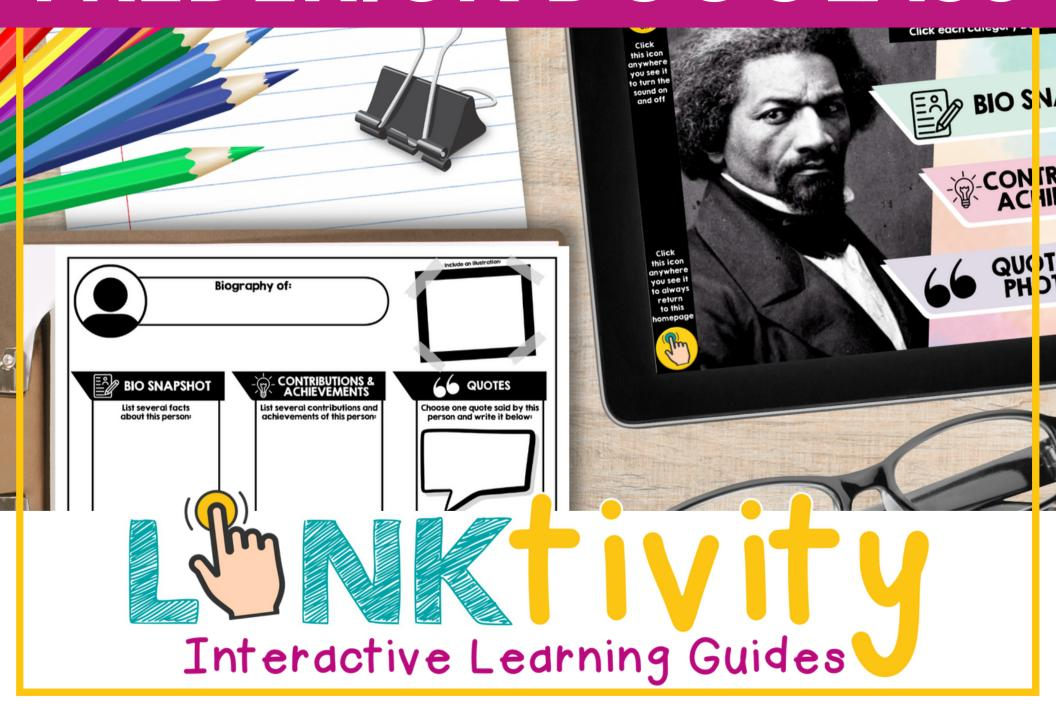
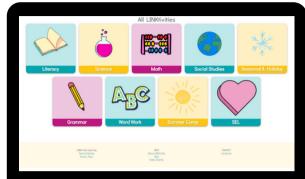
# FREDERICK DOUGLASS





Thank you for considering this LINKtivity for your classroom, but before you make a decision - you should know that you can get access to this LINKtivity + PLUS our entire library for about the same price as a single LINKtivity!


The results are in: **Teachers LOVE LINKtivities**... and want more! So, we've made it SUPER easy and cost effective for you to access any and ALL of our LINKtivities inside our LINKtivity Learning membership option! Instead of purchasing just ONE LINKtivity - why not get access to ALL of them... for about the SAME PRICE!



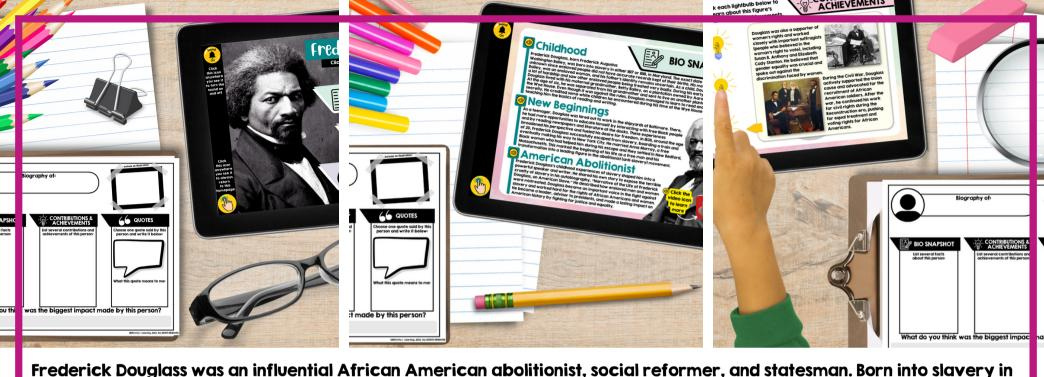
## INSIDE THE MEMBERSHIP YOU'LL HAVE <u>UNLIMITED</u> ACCESS TO:

- The entire growing LINKtivity® library inside the Membership (LINKtivities for all content areas)
- ALL future LINKtivities to be added to the membership (new releases each month!)
- Teacher guides to help you set up each LINKtivity® successfully in your classroom
- Student resources that go along with each LINKtivity (printable OR digital)
- Kid-friendly rubrics and answer keys for each LINKtivity®











Frederick Douglass was an influential African American abolitionist, social reformer, and statesman. Born into slavery in the early 1800s, he escaped bondage and became a powerful voice against the institution of slavery, advocating for equal rights and freedom for all. Douglass's powerful autobiographies, speeches, and tireless activism played a crucial role in shaping the abolitionist movement and advancing the cause of civil rights in the United States. In this Mini-Biography on Frederick Douglass, students will learn about his hard childhood, his struggle for freedom, and his lasting legacy.








# More Sample Slides


















Perfect for English language learners or students who could use a little extra support!



# Student & Teacher Resources

#### **Lesson Plan**

LESSON

### ESSENTIAL QUESTIONS:

What is a biography?

Who is (specific person) and what makes him/her unique?

Note: This lesson plan can be used with any mini-biography LINKtivity.

#### Standards Covered

CCRA.R.10

#### Materials Needed

Biography LINKtivity® KWL student sheet

Biography student sheet (optional)

Chart paper/markers OR SMARTboard/Whiteboard

#### **Teacher Preparation**

Preview the mini-biography(ies) that you have selected for your students. Plan for how you will share the LINKtivity with students (ex. assign link in Google Classroom, prepare QR codes, etc).

Prepare a KWL chart on chart paper or SMARTboard/whiteboard. Print the KWL and biography student sheets.

#### Lesson Introduction (5-10 min.)

- Introduce the essential questions.
- Introduce the person(s) your students will be exploring and provide each student with a KWL student sheet.
- ASK: What do you know about this person? What do you want to know about this person?
- Have students complete the first two columns of the chart. Note: If your whole class is exploring the same person, you can complete this chart together on a SMARTboard/whiteboard. If each student is completing a different person, have them complete a KWL for their specific person.

#### Lesson Activity (20 mins)

Have students complete a Biography LINKtivity, either one assigned to them or of their own selection. While navigating the LINKtivity, students have the option to complete the biography student sheet.


#### **Optional Extension Activities**

- Take virtual field trips to museums. historical sites, or places related to the person's life using a tool like Google
- Have students record a podcast episode about their person.
- Host a wax museum event where students dress up and take on the persona of their chosen individual to educate others.

#### Lesson Conclusion (2-5 min.)

Review essential questions and have students share their responses in light of what they have learned. Have students complete the final column of their KWL chart (what I learned).

**Recording Sheet for LINKtivity** 



Also available in Google Slides!