
help. seding a secret message

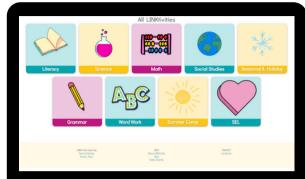
CONTRACTIONS





Thank you for considering this LINKtivity for your classroom, but before you make a decision - you should know that you can get access to this LINKtivity + PLUS our entire library for about the same price as a single LINKtivity!


The results are in: **Teachers LOVE LINKtivities**... and want more! So, we've made it SUPER easy and cost effective for you to access any and ALL of our LINKtivities inside our LINKtivity Learning membership option! Instead of purchasing just ONE LINKtivity - why not get access to ALL of them... for about the SAME PRICE!



INSIDE THE MEMBERSHIP YOU'LL HAVE <u>UNLIMITED</u> ACCESS TO:

- The entire growing LINKtivity® library inside the Membership (LINKtivities for all content areas)
- ALL future LINKtivities to be added to the membership (new releases each month!)
- Teacher guides to help you set up each LINKtivity® successfully in your classroom
- Student resources that go along with each LINKtivity (printable OR digital)
- Kid-friendly rubrics and answer keys for each LINKtivity®










Inside the Word-Lock Detectives LINKtivity® for contractions, students will first learn the definition of a contraction. Then, they will learn though an animated video that introduces contractions and models for them how to modify two words to create a contraction. Then, students will practice creating several contractions as they work to solve a secret riddle!



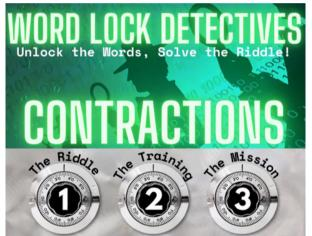
More Sample Slides





















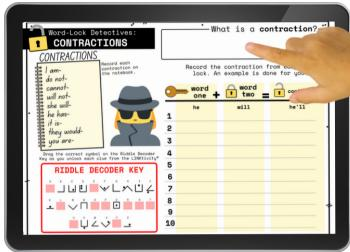





Printable & Digital Student Recording Sheet

Printable Recording Sheet for LINKtivity





Digital Recording Sheet for LINKtivity in Google Slides



it's

they're

Answer Key & Rubric

