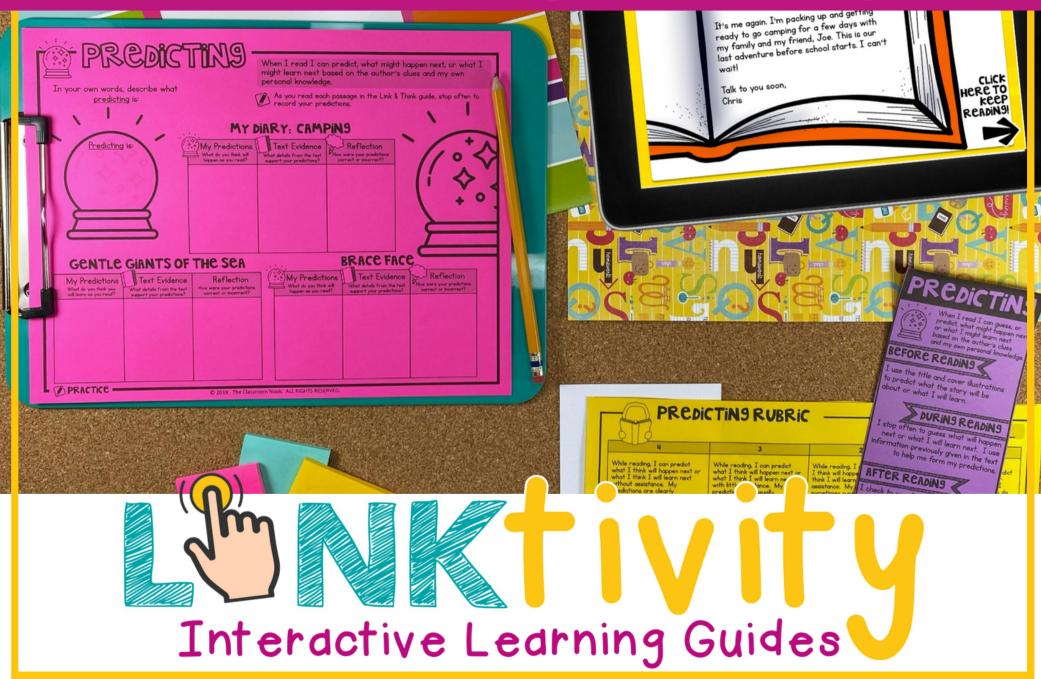
PREDICTING





Thank you for considering this LINKtivity for your classroom, but before you make a decision - you should know that you can get access to this LINKtivity + PLUS our entire library for about the same price as a single LINKtivity!

The results are in: **Teachers LOVE LINKtivities**... and want more! So, we've made it SUPER easy and cost effective for you to access any and ALL of our LINKtivities inside our LINKtivity Learning membership option! Instead of purchasing just ONE LINKtivity - why not get access to ALL of them... for about the SAME PRICE!




INSIDE THE MEMBERSHIP YOU'LL HAVE <u>UNLIMITED</u> ACCESS TO:


- The entire growing LINKtivity® library inside the Membership (LINKtivities for all content areas)
- ALL future LINKtivities to be added to the membership (new releases each month!)
- Teacher guides to help you set up each LINKtivity® successfully in your classroom
- Student resources that go along with each LINKtivity (printable OR digital)
- Kid-friendly rubrics and answer keys for each LINKtivity®







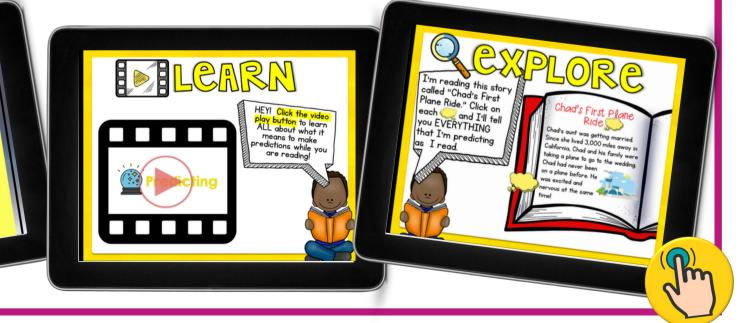




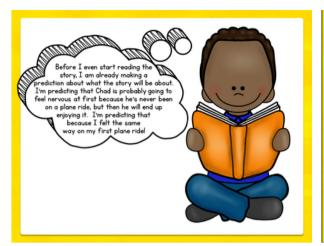
Your students are going to love this hands-on approach to learning how to make predictions while reading. Resource includes a LINKtivity digital learning guide (with audio support), a student recording sheet (printable or digital), answer key, a rubric, teacher observation sheets, classroom poster, student bookmarks, and a teacher guide with a 5-Day lesson plan




PREDICTING




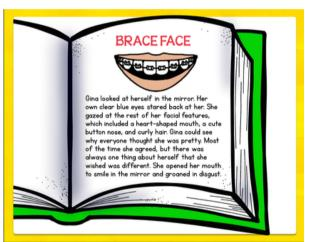
More Sample Slides













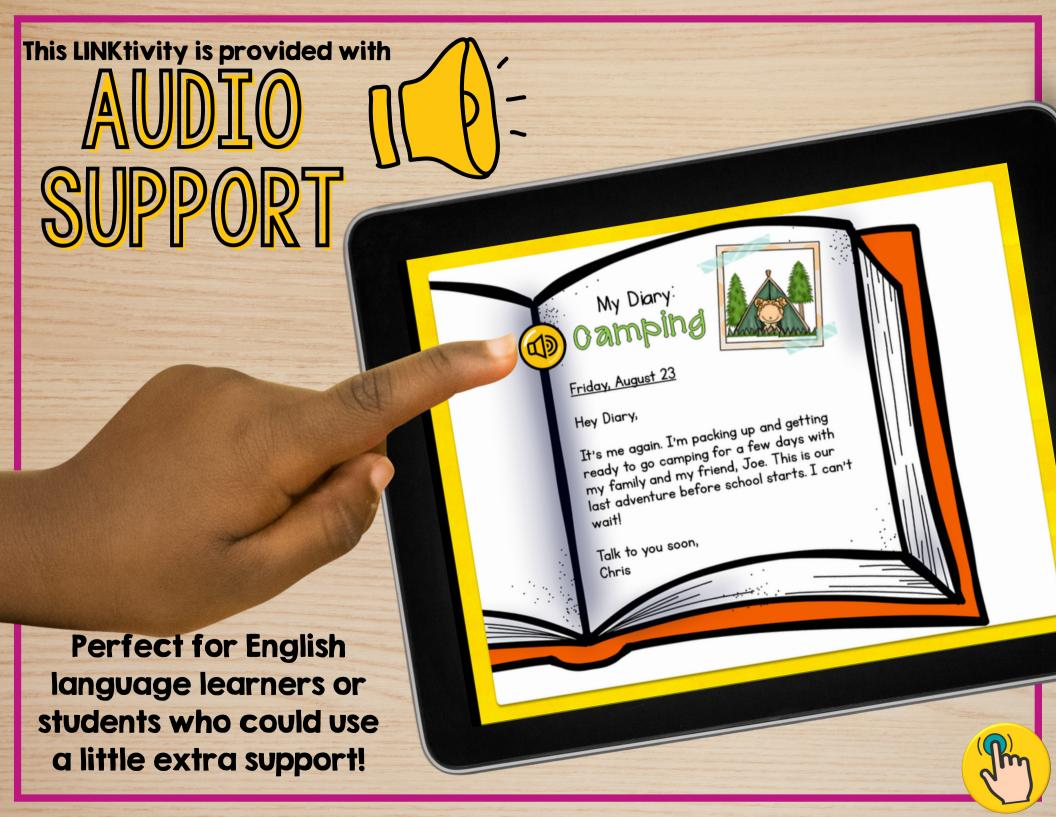






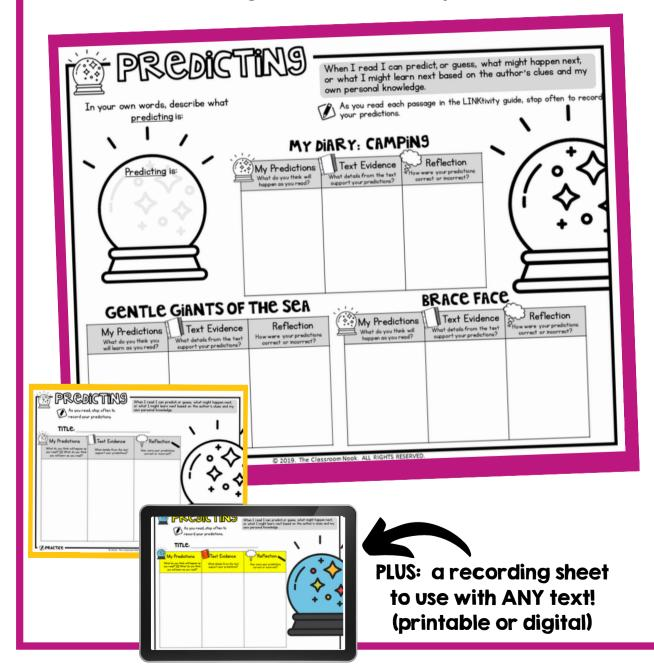







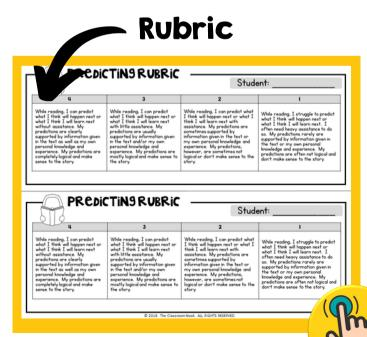
Printable & Digital Student Recording Sheet

Printable Recording Sheet for LINKtivity





Digital Recording Sheet for LINKtivity in Google Slides



Additional Resources

PREDICTIN

When I read, I can guess, or predict, what might happen next, or what I might learn next based on the author's clues and my own personal knowledge.



I use the title and cover illustrations to predict what the story will be about or what I will learn



I stop often to guess what happen next or what I will le next. I use information previo given in the text to help me f my predicti

I check to see if my predictio were correct. I can also mak predictions as to why the author wrote the story.

Student Poster & Bookmark

PREDICTIN9



predict, what might happen nex or what I might learn next based on the author's clues and my own personal knowledge

efore reading

use the title and cover illustrations o predict what the story will be bout or what I will learn.

DURING READING

stop often to guess what will happen next or what I will learn next. I use nformation previously given in the text to help me form my predictions.


AFTER READINS

check to see if my predictions ere correct. I can also ake predictions as to thy the author wrote the

- ☐ I think... will happen because.
- ☐ I'm guessing..
- ☐ Since... happened, I think that...
- I think the character wil... because...
- ☐ I think I will learn... because.

© 2019. The Classroom Nook. ALL RIGHTS RESERVE

Teacher Observation Sheets (3 Different Formats)



PREDICTIN9

